

VALVES IN PHASE OUT Valves replaced by new VEI-16 (RE18323-35)

Solenoid operated valves pilot operated poppet type 2-way normally open Special cavity, 017-E

VEI-8A-09-NA

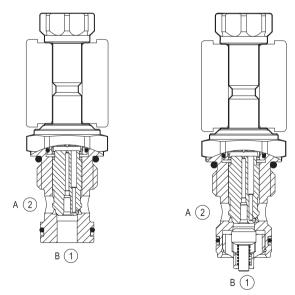
OD.15 - X - 17 - Y - S0

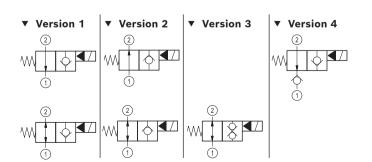
RE 18323-07

Edition: 01.2016 Replaces: 03.2015





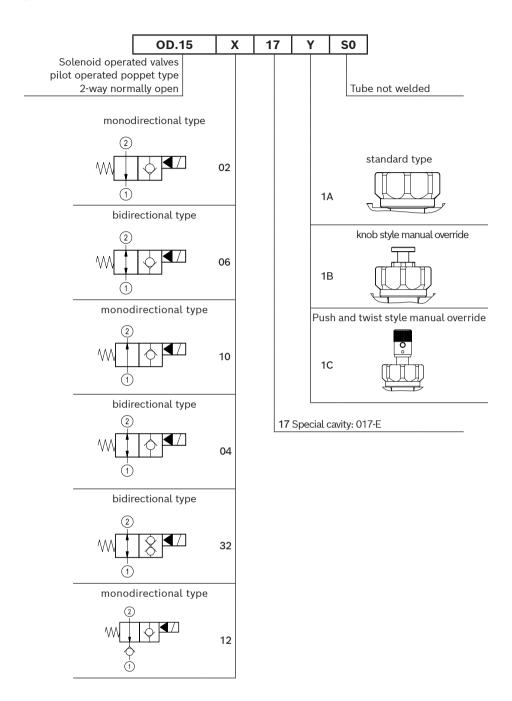




Technical data

General		
Weight		0.21 kg (0.46 lbs)
Installation orientation		Optional
Ambient temperature range		-30 to 60 °C (-22 to 140 °F)
Hydraulic		
Max. operating pressure		350 bar (5000 psi)
Max. proof pressure		420 bar (6000 psi)
Flow range		2 - 70 l/min (0.5 - 18 gpm)
Fatigue cycle life		1 million cycles at 350 bar
Max. internal leakage		20 drops/min.
Fluid temperature range		-20 to 80 °C (-4 to 176 °F)
Fluids: Mineral-based or viscosities of 20 to 380		th lubricating properties at
Installation torque		54 - 66 Nm (40 - 49 ft-lbs)
Recommended degree of fluid contamination		Nominal value max. 10 μm (NAS 8) ISO 4406 19/17/14
MTTFd		150 years see RE 18350-51 except for codes market with *
Special cavity		017-E see 18325-75
Lines bodies and standard assemblies		Please refer to section "Hydaulic integrated circuit" or consult factory
Seal kit – version 1	code material no.	RG17E201052010 R934003562
Seal kit – version 2-3-4	code material no.	RG17E201053010 R934003563
Seal kit coil	code material no.	RG12A1PNBR7010 R934003958
Other technical data		See data sheet 18350-50
Electrical		
Type of voltage		DC voltage
Coil type		S8-356 see 18325-90
Supply voltage		See data sheet 18325-90
Nominal voltage		± 10%
Power consumption		20 W
Duty cycle coil		See characteristic curves %
Type of protection		See data sheet 18325-90
Note: Coils must be ord	ered separatel	у

Ordering code



Туре	Material number
OD1502171AS000	R934000718
OD1502171BS000	R934000721
OD1502171CS000	R901177370
OD1506171AS000	R901113677
OD1506171BS000	R901113680
OD1506171CS000	R934000956
OD1504171AS000	R901113668
OD1504171BS000	R901113669

Туре	Material number
OD1504171CS000	R934000809
OD1510171AS000	R934001051
OD1510171BS000	R934004148
OD1510171CS000	R934001052
OD1512171AS000	R934001090 *
OD1532171AS000	R901113683
OD1532171BS000	R901113684
OD1532171CS000	R934001189

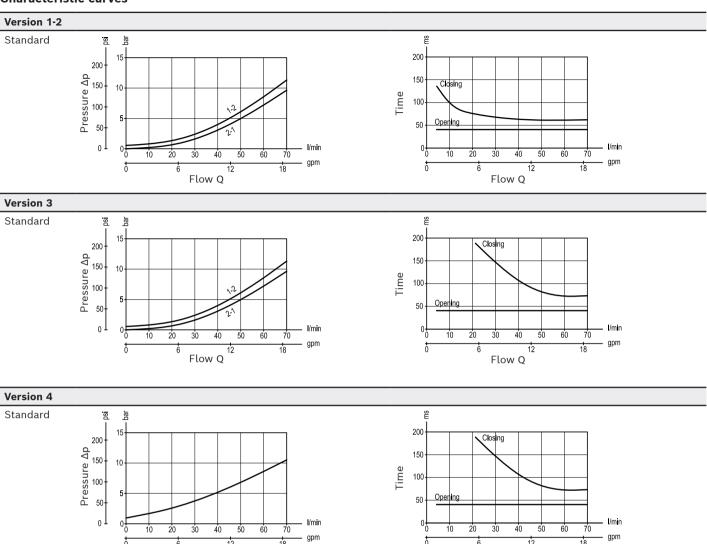
Characteristic curves

ţ

12

Flow Q

18



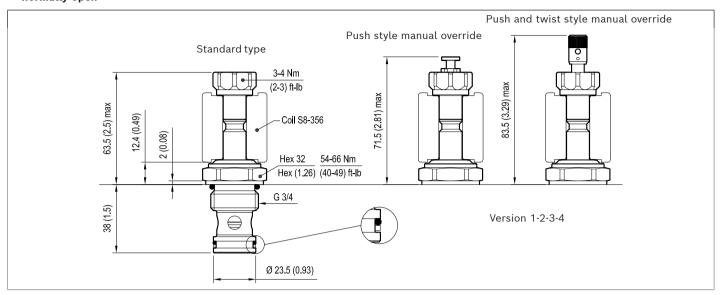
ò

12

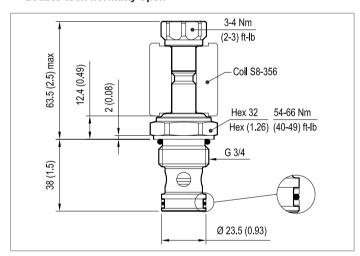
Flow Q

Dimensions

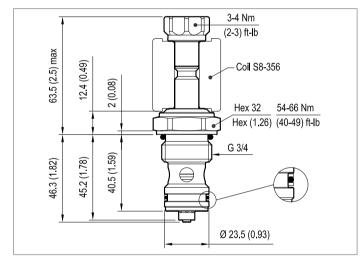
▼ Version 1: Solenoid operated valves, poppet 2-way normally open



- ▼ Version 2: Solenoid operated valves, poppet 2-way normally open
- ▼ Version 3: Solenoid operated valves, poppet 2-way double lock normally open



▼ Version 4: Solenoid operated valves, poppet 2-way normally open



Bosch Rexroth Oil Control S.p.A.

Via Leonardo da Vinci 5 P.O. Box no. 5 41015 Nonantola – Modena, Italy Tel. +39 059 887 611 Fax +39 059 547 848 compact-hydraulics-cv@boschrexroth.com www.boschrexroth.com/compacthydraulics ® This document, as well as the data, specifications and other information set forth in it, are the exclusive property of Bosch Rexroth Oil Control S.p.a.. It may not be reproduced or given to third parties without its consent. The data specified above only serve to describe the product. No statements concerning a certain condition or suitability for a certain application can be derived from our information. The information given does not release the user from the obligation of own judgment and verification. It must be remembered that our products are subject to a natural process of wear and aging. Subject to change.